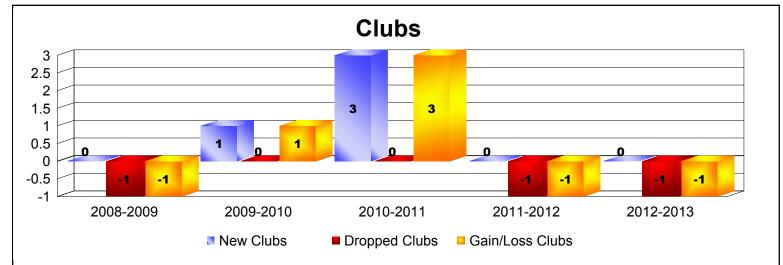
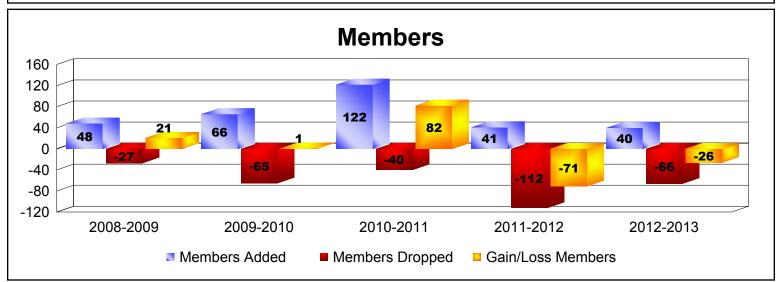
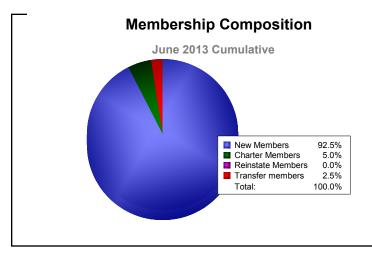
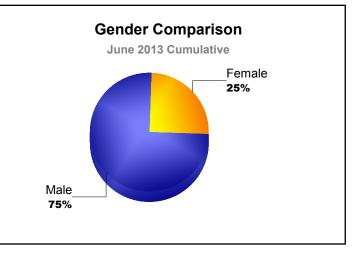
District 122 CZECH REPUBLIC

Year	New Clubs	Dropped Clubs	Gain/ Loss Clubs	New Members	Charter Members	Reinstate Members	Transfer Members	Total Member Added	Total Members Dropped	Gain/ Loss Members
2008-2009	0	-1	-1	38	0	10	0	48	-27	21
2009-2010	1	0	1	33	32	0	1	66	-65	1
2010-2011	3	0	3	56	65	0	1	122	-40	82
2011-2012	0	-1	-1	36	0	0	5	41	-112	-71
2012-2013	0	-1	-1	37	2	0	1	40	-66	-26
Average	1	-1	0	40	20	2	2	63	-62	1









District 122 SLOVAK REPUBLIC

Year	New Clubs	Dropped Clubs	Gain/ Loss Clubs	New Members	Charter Members	Reinstate Members	Transfer Members	Total Member Added	Total Members Dropped	Gain/ Loss Members	
2008-2009	1	0	1	31	20	1	2	54	-26	28	
2009-2010	1	0	1	19	20	2	0	41	-36	5	
2010-2011	0	0	0	14	0	18	0	32	-54	-22	
2011-2012	0	-1	-1	16	0	0	1	17	-43	-26	
2012-2013	0	0	0	12	1	0	1	14	-23	-9	
Average	0	0	0	18	8	4	1	32	-36	-5	
1.2					Club)S					
0.8 - 0.4 - 0 -	1	1	1	1	0 0	0	0	0	00		
-0.4 -0.8							-1	.1			
-1.2 2008-2009 2009-2010 2010-2011 2011-2012 2012-2013											
	2000-20	009	2009-	2010	2010-2	011	2011-2012	2	2012-2013		
			New C	lubs	Dropped	Clubs 🗧 Ga	ain/Loss Clu	ıbs			
60 🗂					Memb	oers					
40 -	54	28	41	5	32		17	1	4	-9	
-20 -40 -60	<mark>26</mark>			36	-54	4	-43	-26	-23		
00	2008-2	2009	2009	-2010	2010-2	2011	2011-20 ²	12	2012-2013		
			mbers A		Members		Gain/Loss				
Membership Composition June 2013 Cumulative							Gender Comparison June 2013 Cumulative				
						Female					

